

Front of the Title

The front of the title shows the current information of the vehicle, owner, and lienholder (if applicable).

- 1. Issuing County, Issuing Title Office, and Resident County
 - a. Issuing County this indicates what county processed the title
 - b. Issuing Title Office this is the number of the office that processed the title
 - c. Resident County this is the county that the vehicle owner lives in; it is used to determine the sales tax rate

ISSUING COUNTY FRANKLIN
ISSUING TITLE OFFICE # 2501
RESIDENT COUNTY FRANKLIN

2. Title Type

 The title type can be original, duplicate, replacement, salvage, salvage duplicate or salvage replacement.



- 3. Title Number and Issue Date
 - a. Title Number every title has its own unique ten-digit number that can be used to reference the title; the title number can change if the title is replaced or duplicated
 - b. Issue Date this indicates the date that the title was processed and issued

TITLE No. 25 0000 0000 ISSUE DATE 11/08/2018

- 4. Identification Number, Year, Make, Make Description, Model Description and Body Type
 - a. Identification Number the Vehicle Identification Number (VIN) is the vehicle's unique seventeendigit code; the VIN is located on multiple points throughout a vehicle; the VIN stays the same for the lifetime of the vehicle
 - b. Year designated vehicle year
 - c. Make the recognizable brand name of the vehicle (Ford, Tesla, Ferrari, etc.)
 - d. Make Description an extended statement of the vehicle make
 - e. Model Description the name the manufacturer gives the vehicle (Explorer, Model S, Roma, etc.)
 - f. Body Type a two-digit code used to identify the style of the vehicle (sedan, truck, SUV, etc.)

IDENTIFICATION NUMBER YEAR MAKE MAKE DESCRIPTION MODEL DESCRIPTION BODY TYPE SAMPLEVIN234598761 2019 TOYT TOYOTA MOTOR CO SIENNA 4D

- 5. Mileage and Mileage Notation
 - a. Mileage Ohio requires mileage disclosure with every vehicle sale; at the time of transfer the seller needs to indicate the current mileage of the vehicle and the buyer must agree to the stated mileage
 - b. Mileage Notation this can be Actual, Excess, Not Actual or Exempt
 - i. Actual odometer reading is actual, and the true mileage of the vehicle is being recorded
 - ii. Excess a 5- or 6-digit rolling odometer has gone over 99,999 or 999,999 miles and started back at 0
 - iii. Not Actual/Non-Actual the actual mileage of the vehicle cannot be determined
 - iv. Exempt vehicle manufactured without odometer or gross vehicle weight rate (GVWR) over 16,000 pounds



- 6. Purchase Price and Tax
 - a. Purchase Price the amount that was paid by the buyer to the seller to obtain possession of the vehicle
 - b. Tax the amount of sales tax collected; based off the county the buyer lives in

PURCHASE PRICE TAX \$10,000.00 \$750.00

7. Notations – these are also referred to as vehicle brands; common brands are Rebuilt Salvage, Manufacturer Buyback, Flood Vehicle, etc. Notations/brands are meant to describe the vehicle's history and prevent the purchase of a vehicle with undisclosed damage.



8. Owner(s) – the current owner(s) of the vehicle indicated on the face of the title; displays legal name and full address submitted by purchaser

OWNER(S)

1 TEST OWNER FN 1 TEST OWNER LN

& 2 TEST OWNER FN 2 TEST OWNER LN

1970 W BROAD ST

COLUMBUS, OH 43223

9. Previous Owner(s) – the entity that the current owner purchased/obtained the vehicle from

PREVIOUS OWNER(S)

1 TEST OWNER FN 1 TEST OWNER LN

& 2 OWNER TEST FN 2 OWNER TEST LN


1970 W BROAD ST

COLUMBUS, OH 43223

10. Lienholder – if money is borrowed to purchase a vehicle, the financial institution, company, or individual that lent money is noted on the title as the lienholder. The lienholder has legal interest in the vehicle until the borrowed money is repaid in full. The full name and address of the lienholder as well as the date the lien was placed is indicated.

FIRST LIENHOLDER DATE OF LIEN 11/01/2018 TEST LIEN HOLDER COMPANY	SECOND LIENHOLDER TEST LIEN HOLDER CU	DATE OF UEN 11/01/2018
1970 WEST BROAD ST COLUMBUS, OH 43228	1970 WEST BROAD ST COLUMBUS, OH 43228	

11. Lien Discharge – once the lienholder has been repaid in full the lien can be cancelled. The lienholder writes their name on the top line then signs and writes the date the lien was paid off beneath their printed name.



12. Clerk of Courts Seal Section – the bottom right side of the title will have the signature and printed name of the Clerk of Court in the county where the title was issued; this section should also have an ink seal serving as a certification of the title

	TITLE ASSIGNMENT (Type or print in ink.)
ASSIGNMENT OF OWNERSHIP This vehicle was a (if applicable): Law Enforce	ement Vehicle Flood Vehicle Taxl 1
WARNING TO TRANSFEROR AND TRANSFEREE (SELLER AND BUYER): You are requ	
of the Revised Code and is punishable by six months' imprisonment or a fine of up to piller and buyer must provide any information requested by the department of taxatio	
2 siler and buyer must provide any information requested by the department of taxable	in the cays that we demonstrate any administration for some to be due.
Buyer(s) Printed Name(s)	
Buyer(s) Printed Address	
3 certify the vehicle/watercraft/outboard motor described in this title was transfe	rred on
the above listed buyer(s). #ETER CERTIFICATION: Federal and state laws require that you state the milear	no in composition with transfer of courseship. Eniture to possible or provident false.
alion may result in fines and imprisonment.	1 (we) hereby certify that to the best of my (our) knowledge:
Odometer Reading:	Check one (Mileage status information will print on the front of the title)
Miles (no tenths)	The odometer reading reflects the actual mileage
	The odometer reading is in EXCESS of the mechanical limits
Thousands	The odometer reading is not the actual mileage (e.g., Broken odometer) -
Seller is a minor Yes No If yes, BMV 3751 Form ref 5	WARNING-ODOMETER DISCREPANCY
(we) warrant the title to be free of all liens.	Exempt from mileage disclosure (e.g., APV, Repossession, Inheritance)
6	X 7
Seller's Printed Name	Seller's Signature (Must sign in front of Notary/Authorized Officer)
	X
Additional Seller's Printed Name (if applicable)	Additional Seller's Signature (if applicable) (Must algn in front of Notary/Authorized Office
Seller's Printed Street Address City	State Zip
8 acknowledgement by notary Sworn to and subsc	cribed in my presence thisday of, 20
in	County, State of
x	
Signature of Not	ary Public or other Authorized Officer by law My commission expires
BUYER'S ACKNOWLEDGEMENT OF ABOVE ODOMETER CERTIFICATION	1
The second secon	_
Buyer's Printed Name	X Buyer's Signature
Daysi a Filines Haine	buyor a dignature
Co-Buyer's Printed Name (if applicable)	X Co-Buyer's Signature (if applicable)
APPLICATION FOR CERTIFICATE OF TITLE (Type or print in ink.)	2
Check Type of Application(s): Motor Vehicle Memorandum Water	
Applicant's Printed Name	SSNEIN3
Co-Applicant's Printed Name (if applicable)	SSN/EIN
Applicant's Bristor Addisons	
Applicant's Printed Address Street	City State Zip County
	City State Zip County Vendor's Discount \$ Tax Paid \$ 4
Purchase Price \$ Gross Tax Due \$	Vendor's Discount \$ Tax Paid \$ 4
Street Purchase Price \$ Gross Tax Due \$	Vendor's Discount \$ Tax Paid \$ 4 it # Vendor # Trade in \$
Purchase Price \$ Gross Tax Due \$	Vendor's Discount \$ Tax Paid \$ 4 it # Vendor # Trade in \$
Purchase Price \$ Gross Tax Due \$ If Tax Exempt, state reason	Vendor's Discount \$ Tax Paid \$ 4 it # Vendor # Trade in \$ all additional liens. 5
Purchase Price \$ Gross Tax Due \$	Vendor's Discount \$ Tax Paid \$ 4 it # Vendor # Trade in \$ all additional liens. 5 E-Lien #
Purchase Price \$ Gross Tax Due \$ If Tax Exempt, state reason Dealer Perm LIEN INFORMATION: If no lien, state "none." If more than one lien, attach statement of a Lienholder	Vendor's Discount \$ Tax Paid \$ 4 it # Vendor # Trade in \$ all additional liens. 5 E-Lien # Fair Poor Wrecked 7 Print Title Yes No
Purchase Price \$ Gross Tax Due \$ If Tax Exempt, state reason Dealer Perm LIEN INFORMATION: If no lien, state "none," if more than one lien, attach statement of a Lienholder	Vendor's Discount \$ Tax Paid \$ 4 it # Vendor # Trade in \$ all additional liens. 5 E-Lien #
Purchase Price \$ Gross Tax Due \$ If Tax Exempt, state reason Dealer Perm LIEN INFORMATION: If no lien, state "none." If more than one lien, attach statement of a Lienholder	Vendor's Discount \$ Tax Paid \$ 4 it # Vendor # Trade in \$ all additional liens. 5 E-Lien # Fair Poor Wrecked 7 Print Title Yes No
Purchase Price \$ Gross Tax Due \$ If Tax Exempt, state reason Dealer Permit LIEN INFORMATION: If no lien, state "none," If more than one lien, attach statement of a Lienholder Lienholder Lienholder Address 6 Ition of vehicle/watercraft/outboard motor (check only one) Good With Right of Survivorship Yes No Transfer on Death Yes Applicant is a minor Yes No if yes, provide Date of Birth/	Vendor's Discount \$ Tax Paid \$ 4 it # Vendor # Trade in \$ all additional liens. 5 E-Lien # No If yes, BMV 3811 Form required 8 /and BMV 3751 Form required 9
Purchase Price \$ Gross Tax Due \$ If Tax Exempt, state reason Dealer Perm LIEN INFORMATION: If no lien, state "none." If more than one lien, attach statement of a Lienholder	Vendor's Discount \$ Tax Paid \$ 4 it # Vendor # Trade in \$ all additional liens. 5 E-Lien # Fair Poor Wrecked 7 Print Title Yes No No If yes, BMV 3811 Form required 8
Purchase Price \$ Gross Tax Due \$ If Tax Exempt, state reason Dealer Permit LIEN INFORMATION: If no lien, state "none," If more than one lien, attach statement of a Lienholder Lienholder Lienholder Address 6 Ition of vehicle/watercraft/outboard motor (check only one) Good With Right of Survivorship Yes No Transfer on Death Yes Applicant is a minor Yes No if yes, provide Date of Birth/	Vendor's Discount \$ Tax Paid \$ 4 it # Vendor # Trade in \$ all additional liens. 5 E-Lien # No If yes, BMV 3811 Form required 8 /and BMV 3751 Form required 9 10 Applicant's Signature (Must sign in front of Notary/Authorized Officer)
Purchase Price \$ Gross Tax Due \$ If Tax Exempt, state reason Dealer Permit LIEN INFORMATION: If no lien, state "none," If more than one lien, attach statement of a Lienholder Lienholder Lienholder Address 6 Ition of vehicle/watercraft/outboard motor (check only one) Good With Right of Survivorship Yes No Transfer on Death Yes Applicant is a minor Yes No if yes, provide Date of Birth/	Vendor's Discount \$ Tax Paid \$ 4 If # Vendor # Trade in \$ all additional liens. 5 E-Lien # No If yes, BMV 3811 Form required 8 /and BMV 3751 Form required 9
Purchase Price \$ Gross Tax Due \$ If Tax Exempt, state reason Dealer Perm LIEN INFORMATION: If no lien, state "none." If more than one lien, attach statement of a Lienholder Lienholder Address 6 tion of vehicle/watercraft/outboard motor (check only one) Good With Right of Survivorship Yes No Transfer on Death Yes Applicant is a minor Yes No if yes, provide Date of Birth 11 state that all information contained in this application is true and correct. "Note" All applicable blank spaces above must be completed before	Vendor's Discount \$ Tax Paid \$ 4 It # Vendor # Trade in \$ all additional liens. 5 E-Lien # Fair Poor Wrecked 7 Print Title Yes No No If yes, BMV 3811 Form required 8 /and BMV 3751 Form required 9 10 Applicant's Signature (Must sign in front of Notary/Authorized Officer) X Co-Applicant's Signature (if applicable) (Must sign in front of Notary/Authorized Officer)
Purchase Price \$ Gross Tax Due \$ If Tax Exempt, state reason Dealer Perm LIEN INFORMATION: If no lien, state "none." If more than one lien, attach statement of a Lienholder Address 6 tion of vehicle/watercraft/outboard motor (check only one) Good With Right of Survivorship Yes No Transfer on Death Yes Applicant is a minor Yes No if yes, provide Date of Birth 11 state that all information contained in this application is true and correct. "Note" All applicable blank spaces above must be completed before	Vendor's Discount \$ Tax Paid \$ 4 It # Vendor # Trade in \$ all additional liens. 5 Fair Poor Wrecked Print Title Yes No No If yes, BMV 3811 Form required 8 /and BMV 3751 Form required 9 10
Purchase Price \$ Gross Tax Due \$ If Tax Exempt, state reason Dealer Perm LIEN INFORMATION: If no lien, state "none." If more than one lien, attach statement of a Lienholder Address 6 tion of vehicle/watercraft/outboard motor (check only one) Good With Right of Survivorship Yes No Transfer on Death Yes Applicant is a minor Yes No if yes, provide Date of Birth 11 state that all information contained in this application is true and correct. "Note" All applicable blank spaces above must be completed before	Vendor's Discount \$ Tax Paid \$ 4 If # Vendor # Trade in \$ all additional liens. 5 E-Lien # Fair Poor Wrecked 7 Print Title Yes No No If yes, BMV 3811 Form required 8 /and BMV 3751 Form required 9 10 Applicant's Signature (Must sign in front of Notary/Authorized Officer) X Co-Applicant's Signature (if applicable) (Must sign in front of Notary/Authorized Officer) ribed in my presence thisday of, 20
Purchase Price \$ Gross Tax Due \$ If Tax Exempt, state reason Dealer Perm LIEN INFORMATION: If no lien, state "none." If more than one lien, attach statement of a Lienholder Address 6 tion of vehicle/watercraft/outboard motor (check only one) Good With Right of Survivorship Yes No Transfer on Death Yes Applicant is a minor Yes No if yes, provide Date of Birth	Vendor's Discount \$ Tax Paid \$ 4 It # Vendor # Trade in \$ all additional liens. 5 E-Lien # Fair Poor Wrecked 7 Print Title Yes No No If yes, BMV 3811 Form required 8 /and BMV 3751 Form required 9 10 Applicant's Signature (Must sign in front of Notary/Authorized Officer) X Co-Applicant's Signature (if applicable) (Must sign in front of Notary/Authorized Officer)
Purchase Price \$ Gross Tax Due \$ If Tax Exempt, state reason Dealer Perm LIEN INFORMATION: If no lien, state "none." If more than one lien, attach statement of a Lienholder Address 6 tion of vehicle/watercraft/outboard motor (check only one) Good With Right of Survivorship Yes No Transfer on Death Yes Applicant is a minor Yes No if yes, provide Date of Birth 11 state that all information contained in this application is true and correct. "Note" All applicable blank spaces above must be completed before	Vendor's Discount \$ Tax Paid \$ 4 If # Vendor # Trade in \$ all additional liens. 5 E-Lien # Fair Poor Wrecked 7 Print Title Yes No No If yes, BMV 3811 Form required 8 /and BMV 3751 Form required 9 10 Applicant's Signature (Must sign in front of Notary/Authorized Officer) X Co-Applicant's Signature (if applicable) (Must sign in front of Notary/Authorized Officer) ribed in my presence thisday of, 20

Back of the Title

The back of the title is broken into multiple color-coded sections. The top green portion is the Assignment, the bottom blue portion is the Application. The light brown/tan/grey sections are for the notary to complete.

Assignment

The assignment is the section where the current owner of the vehicle (seller) transfers ownership to the new owner (buyer). All spaces need to be filled in before having a notary witness the seller's signature.

1. Disclosure of previous vehicle history – select if the vehicle was previously a law enforcement vehicle, has sustained flood damage or was previously a taxi

This vehicle was a (if applicable):	Law Enforcement Vehicle	Flood Vehicle	Taxi

- 2. Buyer Printed Name and Address seller enters the buyer(s)'s full legal name and address.
 - a. Name The full legal name is most typically the person's name as it appears on their state driver's license or ID. Be sure to include suffix (JR, SR, III, etc.) if applicable. Do not use a nickname; if the person buying the car is named Robert but goes by Bob, the title should be assigned to Robert as that is the person's legal name.
 - b. Address This is the full physical address of the buyer. The street number, street name, city, state, and zip code are all required for the address. The buyer's address cannot be a P.O. box if the buyer lives in Franklin County.

Buyer(s) Printed Name(s)	
Buver(s) Printed Address	

- 3. Transfer Date and Purchase Price
 - a. Transfer Date The selling date needs to be recorded in MM/DD/YY format in the provided space.
 - b. Purchase Price the selling price of the vehicle needs to be printed on the line provided. This space must contain a number, not words. If the vehicle was sold for \$1,000.00 best practice is to write the price as shown, include the dollar sign and decimal point.

I (we) certify the vehicle/watercraft/outboard motor described in this title was transferred on/	or the price of S	to
the above listed buyér(s).		

- 4. Odometer Certification Mileage disclosure and Mileage Notation
 - a. Mileage disclosure the seller enters the mileage as it appears on the vehicle's odometer in the boxes. Mileage is recorded as a whole number, do not use a decimal point to show tenths.
 - b. Mileage Notation this indicates if a true reading of the odometer has been listed. If the odometer has not been altered, the actual box (top box) would be checked. If the vehicle has a 5- or 6-digit odometer that has rolled over 99,999 or 999,999 and started back at 0, the excess box (second box) would be checked. If the odometer reading is not the actual mileage due to a broken odometer, etc. then the not actual/warning odometer discrepancy box (third box) would be checked. If the vehicle was manufactured without an odometer, has a gross vehicle weight rating over 16,000 pounds or is exempt due inheritance then the exempt box (fourth box) would be checked.

Information may result in fines and imprisonment. Odometer Reading:	mileage in connection with transfer of ownership. Failure to complete or providing false 1 (we) hereby certify that to the best of my (our) knowledge. Check one (Mileage status information will print on the front of the little)		
Thousands , Miles (no tenths)	The odometer reading reflects the actual mileage The odometer reading is in EXCESS of the mechanical limits The odometer reading is not the actual mileage (e.g., Broken odometer) -		
Seller is a minor Yes No If yes, BMV 3751 Form required I (we) warrant the title to be free of all liens.	WARNING-ODOMETER DISCREPANCY Exempt from mileage disclosure (e.g., APV, Repossession, Inheritance)		

_				1.	
_	Minor	วทศ	IIΔN	MICC	ncure
J.	IVIIIIOI	anu		uisci	usuic


- a. Seller is a minor if the seller is a minor the yes box needs to be checked; the seller needs to provide a completed, notarized BMV 3751 Minor Consent form.
- b. Lien disclosure by signing as the seller it is agreed that there are no outstanding, unrecorded liens against the vehicle.

Seller	is a minor		Yes		No	If yes,	BMV	3751	Form required	
I (we)	warrant the	title	to be	free of	all	liens.				

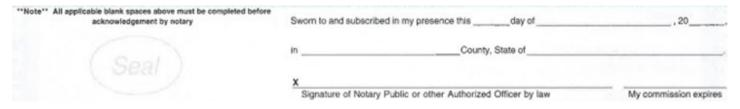
- 6. Seller's Printed Name and address
 - a. Seller Printed Name goes on the top line in this section and should match the Owner(s) name on the face of the title
 - b. Seller's full address goes on the bottom line in this section and should include street number, street name, city, state, and zip code



7. Seller's Signature – the seller must be sworn in before signing the title. This can be done in front of a notary public or with a title clerk at an auto title office.



8. Notary Acknowledgment Section – this is where the notary dates, signs, and seals their acknowledgement of witnessing the seller's signature. The notary seal, date, county, and state where witnessed, signature and commission expiration date are all required.



Application

The application is the section where the new owner of the vehicle (also referred to as the buyer) enters their information to apply for a new Ohio title in their name. All spaces need to be filled in before having a notary witness the buyer's signature.

1. Buyer's Acknowledgement of Odometer Certification – this is where the buyer signs to agree to the mileage that the seller printed on the assignment section of the title. This is agreeing that the mileage stated is correct and it will be the mileage recorded along with the mileage notation on the new title.

	4.7	×			
Buyer's Printed Nan	ne	Buyer's Signature			
		х			
Co-Buyer's Printed	Name (if applicable)	Co-Buyer's Signature (if	applicable)		
-	Type of Application – For this guide's		ox will be	checked.	
	APPLICATION FOR CERTIFICATE OF TITLE (Type or pr Check Type of Application(s): Motor Vehicle	Memorandum Watercraft	Outboard	Motor Salvag	е
3. Applic	ant's Printed Name, Applicant's Printe	ed Address, SSN/EIN			
a.	Applicant's Printed Name – this is we the application should make the na	•	e prints the	eir legal name.	The name on
b.	Applicant's Printed Address – this is street number, street name, city, st buyer lives in Franklin County.	•			•
	•	mployer Identification Number	arl		
C.	, , , , , , , , , , , , , , , , , , , ,	• •	21)		
	i. If the buyer is an individual	·			
	ii. If the buyer is a company th	ne full EIN is printed			
Applicant's Printed I	Name		SSN/EI	N	
Co-Applicant's Print	ed Name (if applicable)		SSN/EI	N	
Applicants Driets d	Artificas				
Applicant's Printed A	100.00			7in	
Applicant's Printed (Street	City	State	Zip	County
		City	State	Σφ	County
	ase Price and Tax Exemption				
4. Purch	Street ase Price and Tax Exemption Purchase Price – the purchase price	is written on the line provide	ed. This sp	ace must conta	in a number,
4. Purch	ase Price and Tax Exemption Purchase Price – the purchase price not words. If the vehicle was sold fo	is written on the line provide or \$1,000.00 best practice is t	ed. This sp	ace must conta	in a number,
4. Purcha a.	ase Price and Tax Exemption Purchase Price – the purchase price not words. If the vehicle was sold for include the dollar sign and decimal	is written on the line provide or \$1,000.00 best practice is t point.	ed. This sp o write the	ace must conta e price as show	in a number, n above,
4. Purch	ase Price and Tax Exemption Purchase Price – the purchase price not words. If the vehicle was sold for include the dollar sign and decimal Tax Exemption – if the buyer is stati	is written on the line provide or \$1,000.00 best practice is t point. ing that they are tax exempt	ed. This sp o write the	ace must conta e price as show	in a number, n above,
a.	ase Price and Tax Exemption Purchase Price – the purchase price not words. If the vehicle was sold for include the dollar sign and decimal Tax Exemption – if the buyer is stati the line provided along with any sup	is written on the line provide or \$1,000.00 best practice is t point. ing that they are tax exempt pport information required.	ed. This sp o write the the tax exe	ace must conta e price as show emption reason	in a number, n above,
4. Purcha a. b.	ase Price and Tax Exemption Purchase Price – the purchase price not words. If the vehicle was sold for include the dollar sign and decimal Tax Exemption – if the buyer is stati	is written on the line provide or \$1,000.00 best practice is t point. ing that they are tax exempt pport information required.	ed. This sp o write the the tax exe	ace must conta e price as show emption reason	in a number, n above,
4. Purcha a. b. Purchase Price \$	ase Price and Tax Exemption Purchase Price – the purchase price not words. If the vehicle was sold for include the dollar sign and decimal Tax Exemption – if the buyer is stati the line provided along with any sup	is written on the line provide or \$1,000.00 best practice is t point. ing that they are tax exempt pport information required.	ed. This sp o write the the tax exe	ace must conta e price as show emption reason	in a number, n above, is printed or
4. Purcha a. b. Purchase Price \$ f Tax Exempt, state r 5. Lien Ir the lie	ase Price and Tax Exemption Purchase Price — the purchase price not words. If the vehicle was sold for include the dollar sign and decimal Tax Exemption — if the buyer is stati the line provided along with any sup	e is written on the line provide or \$1,000.00 best practice is to point. Ing that they are tax exempt apport information required. Vendor's Discount \$1.00 bester Permit #1.00 bester Permit Per	ed. This sp o write the the tax exe	ace must conta e price as show emption reason Tax Paid \$ Trade in \$ y or another inc	in a number, n above, is printed or
4. Purchase Price \$	ase Price and Tax Exemption Purchase Price — the purchase price not words. If the vehicle was sold for include the dollar sign and decimal Tax Exemption — if the buyer is static the line provided along with any support the second of the buyer is taking a logarithm of the buyer in the price second of the buyer is taking a logarithm.	e is written on the line provident \$1,000.00 best practice is to point. Ing that they are tax exempt apport information required. Vendor's Discount \$1.00 bester Permit \$1.00 bester Per	ed. This sp o write the the tax exe	ace must conta e price as show emption reason Tax Paid \$ Trade in \$ y or another inc	in a number, n above, is printed or

6.	Condition of Vehicle/Watercraft – check the good, fair, or poor condition to indicate the condition of the vehicle. The wrecked box should only be checked if applying for a salvage title for a motor vehicle.
	Condition of vehicle/watercraft/outboard motor (check only one) Good Fair Poor Wrecked
7.	Print Title – if yes is selected a physical paper title will be printed at the end of the transaction. If no is selected the title can be held electronically by the Clerk of Courts.
	Print Title Yes No
8.	 With Rights of Survivorship and Transfer on Death a. With Rights of Survivorship – this can only be checked if two individuals are applying for a title. Upon the death of one owner the other would take title to the vehicle without going through probate court. b. Transfer on Death – this allows a beneficiary to be selected to take title to the vehicle upon the owner's death. The beneficiary would not be required to go through probate court. If a beneficiary is to be designated at the time of titling a BMV 3811 Beneficiary Designation/Removal form will need to accompany the title.
	With Right of Survivorship Yes No Transfer on Death Yes No If yes, BMV 3811 Form required
9.	Applicant is a minor – if the applicant is under the age of 18, they are a minor and require parental or guardian consent to purchase a motor vehicle or watercraft. If the applicant is a minor the date of birth needs to be entered in the provided space and a BMV 3751 needs to be filled out and notarized to accompany the transaction. Applicant is a minor Yes No if yes, provide Date of Birth/ and BMV 3751 Form required
10.	Applicant's Signature – the buyer(s) of the vehicle will sign the application after being sworn in and attesting to the information provided on the title application. This can be done in front of a notary public or with a title clerk at an auto title office.
	X Applicant's Signature (Must sign in front of Notary/Authorized Officer)
	X
	Co-Applicant's Signature (if applicable) (Must sign in front of Notary/Authorized Officer)
11.	Notary Acknowledgment Section – this is where the notary dates, signs, and seals their acknowledgement of witnessing the buyer's signature. The notary seal, date, county, and state where witnessed, signature and commission expiration date are all required.
	Note All applicable blank spaces above must be completed before acknowledgement by notary Swom to and subscribed in my presence thisday of
	Signature of Notary Public or other Authorized Officer by law My commission expires